







AARC

Academic Attendance Recovery Coordinated Program

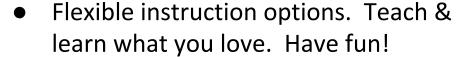
Attendance

Academics

A Win-Win for All!

Why Academy?

- Students benefit from extended learning opportunities
- Additional forum to build deeper relationships with students



- Students are offered a nutritious meal
- Additional instruction + recovered
 revenue = better student outcomes!







Program Ideas

- □ 21st Century Skills
- Clubs
- Test Prep
- □ PBL
- Reading & MathInterventions
- Coding
- Social/Emotional
- □ Sports / PE
- Technology
- Enrichment
- Music / Arts













District

- ADA Revenues
- LCAP requirement

Nutrition Services

• Meals Reimbursements

Instructional Time

Achievement

Parents

- Safe Environment
 - Meals
 - Child in Safe place

BENEFITS

School Sites

• District 50% \$ Incentive

Classified

Supplement their Income

Teachers

 Supplement their Income

The Local Control and Accountability Plan (LCAP) & AARC

California's 8 State Priorities for All Districts/Schools:

- 1. Student Achievement
- 2. Student Engagement
- 3. Other Student Outcomes
- 4. School Climate
- 5. Parent Involvement
- 6. Implementation of Academic Standards, including a focus on English Learners
- 7. Course Access
- 8. Basic Services, including facilities, qualified teachers, and instructional materials

AARC can be used to proactively align with your LCAP:

- ✓ Increase Attendance Rates
- ✓ Increase Graduation Rates
- ✓ Target Drop-Out Rates
- ✓ Support Performance on State and Local Assessments
- ✓ Students Success Strategy to pass AP and IB Exams
- ✓ ACT/SAT Participation and Scores
- ✓ Blend in Parent Participation and Engage Community

Why Partner with AARC program?

- Commitment
- Compliance
- Less burden on your staff
- Sustainability
- Scalability
- Best practices
- Analytics
- Aligned to district goals
- Recognized service and support

"The AARC Program is a Win-Win for all! We engaged over 17,000 students last year for our Saturday Academies and we recovered over 10,500 absences!"

- Dr. Patrick Sweeney, NVUSD Superintendent

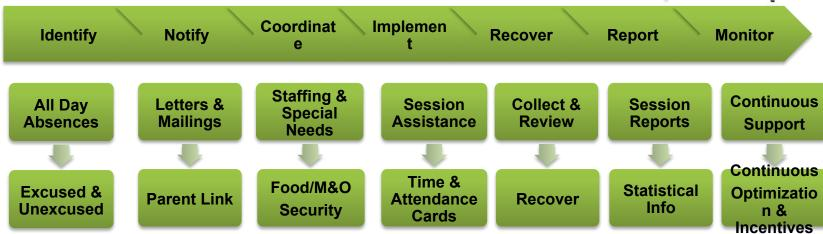
Districts Deliver a Unique Instructional Program

Instructional Entertaining Fun Meaningful

Enrichment Tutorial Test Prep Credit Homework & Projects And More...




ECS Delivers a Burden Free Operational Support Strategy



Sample Districts using AARC Program to Recover ADA

District	# of Student Absences Recovered	ADA Generated
Pomona Unified	35,479	\$1,773,950
Compton Unified	31,995	\$1,759,725
Coachella Valley Unified	18,328	\$1,063,617
Santa Ana Unified	15,834	\$997,542
Napa Valley Unified	10,504	\$541,481

Questions or Comments - Thank you!



#AdvancingOGSD